# **A** TKOMATIC

# 4000 & 5000 Series

Bronze, Pilot-piston, Pressure 5 to 500 psig (0.4 to 34.5 bar) Medium Pressure Valve Configurable for Variety of Fluid Applications



#### **Features**

- Pressures to 500 psig (0.4 to 34.5 bar)
- Full ported valves
- Pilot operated: require a minimum pressure differential of 5 psig (0.4 bar)
- For use with any gas or liquid (max. viscosity of 200 SSU), including steam and cryogenics, that is not harmful to bronze
- Pipe sizes of ¼" through 1½" NPT for 4000 Series and 2" through 3" NPT in 5000 Series (British BSPT ports available)
- Cv from 1.4 to 71
- Available in normally open and normally closed versions
- Fluid temperatures from -423° F to +500° F (-253° C to +260° C)
- Optional seat materials of Teflon®, Kel-F®, Buna N, Viton®, EPR, or metal (316 stainless steel pilot and/ or brass piston seat) depending on fluid type and pressure
- Body seal materials of Teflon®, Viton®, Buna N, or EPR.

- Bronze valve material (naval M Bronze)
- Removable 316 stainless steel body inserts (stainless steel trim) 4000 Series only
- Coils housings available in NEMA 1 (standard),
  NEMA 4 (waterproof), NEMA 7 (explosion-proof for hazardous locations), and combination NEMA 4 & 7
- Manual opening and throttling devices are available as options
- Class B coils are available for media temperatures of 0° F (-18° C) through +220° F (104° C) (available on both normally closed and normally open valves)
- Class H coils are available: recommended for media temperatures of -423° F(-253° C) through +500° F(+260° C) (available on both normally closed and normally open valves)

## **Circle Seal Controls**

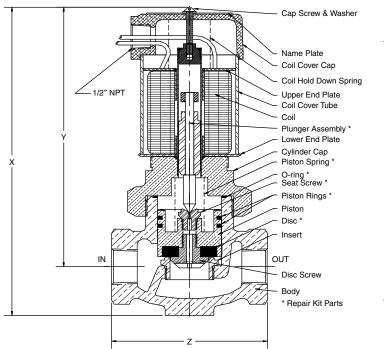
# 4000 & 5000 Series

#### **Operational Pressures** (5 psid minimum pressure differential)

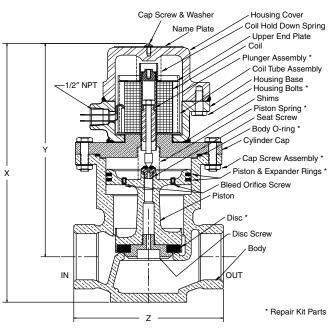
GASES		LIQUIDS TO 40 SUS		LIQUIDS O	/ER 40 SUS	STEAM	
AC	DC	AC	DC	AC	DC	AC	DC
500	500	500	500	500	300	200	200

Note: Normally open valves are rated for intermittent duty only unless other operational parameters are at their nominal values.

# Dimensions, Shipping Weights, and Cv Flow Factors



Normally closed 1" 4408 valve, shown with a NEMA 1 coil housing and a metal pilot seat

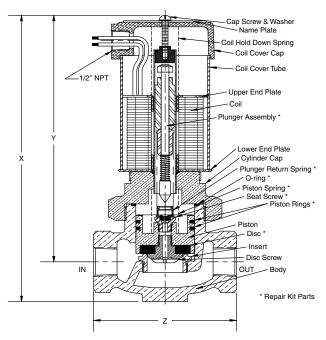


Normally closed 2" 5700 Valve, shown with a NEMA 7 explosion-proof coil housing and a soft pilot seat)

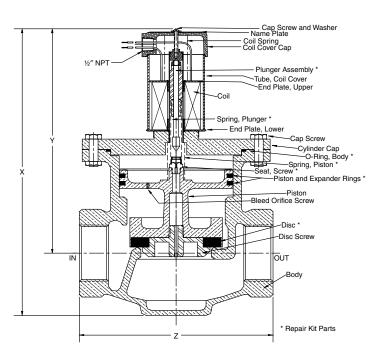
#### Normally Closed

Hormany crosed										
CATALOG NU	JM. PREFIX	MAIN SEAT				SHIPPING				
		PIPE SIZE	ORIFICE	X	Y	Z	WEIGHT (lbs)	Cv		
4000	4008	1/4″	3/8″	71/8"	6¼″	211/16"	6	1.4		
4100	4108	3/8″	3/8″	71/8"	6¼″	211/16"	6	2.7		
4200	4208	1/2"	1/2"	71/8"	6¼″	3″	8	3.5		
4300	4308	3/4"	1″	81⁄4″	7″	4″	9	8.4		
4400	4408	1″	1″	81⁄4"	7″	4″	9	9.5		
4500	4508	11⁄4″	11/2″	913/16"	8″	51/16"	15	19.5		
4600	4608	11/2"	11/2"	913/16"	8″	51/16"	15	21.0		
5700	5708	2″	2″	125/8″	9¾″	61/8"	35	43.0		
5800	5808	21/2"	3″	143/8"	10½″	81/2"	35	63.0		
5900	5908	3″	3″	143/8"	101/2"	81/2"	76	71.0		

# Dimensions, Shipping Weights, and Cv Flow Factors



Normally open 1" 4407 valve, shown with a standard NEMA 1 coil housing and a soft pilot seat



Normally open 2 ½" 5801 valve, shown with a NEMA 1 coil housing and a metal pilot seat

#### **Normally Open**

CATALOG NUM. PREFIX		MAIN SEAT			SHIPPING				
CLASS B COIL	CLASS H COIL	PIPE SIZE	ORIFICE	X	Y	Z	WEIGHT (lbs)	Cv	
4001	4007	1/4″	3/8"	81/8"	71⁄4″	211/16"	6	1.4	
4101	4107	3/8″	3/8"	81/8"	71⁄4″	211/16"	6	2.7	
4201	4207	1/2"	1/2"	81/8"	71/4"	3″	8	3.5	
4301	4307	3/4″	1″	97/16"	83/16"	4″	9	8.4	
4401	4407	1″	1″	97/16"	83/16"	4″	9	9.5	
4501	4507	11⁄4″	11/2"	11″	93/16"	51/16"	15	19.5	
4601	4607	11/2"	11/2"	11″	93/16"	51/16"	15	21.0	
5701	5707	2″	2″	13¾″	101/8"	61/8"	36	43.0	
5801	5807	21/2"	3″	15½″	115⁄8″	81/2"	75	63.0	
5901	5907	3″	3″	151/2"	115⁄8″	81/2"	75	71.0	

# 4000 & 5000 Series

### **How to Order**

