

# **GD720 Series**

*High Pressure, Manually Controlled Dome Loaded Pressure Regulator Inlet 0 to 10,000 psig & Outlet 5 to 6,000 psig* 



## Features

- Full range capability
- Single hand wheel control
- Balanced poppet insures accuracy
- Integral vent valve
- Precise Dome Control

### Applications

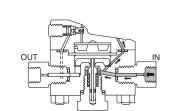
- Air compressor systems
- Oxygen system charging
- Aircraft tire struts
- Aircraft component pressure testing

## **Technical Data**

reennear Data	
Body Construction Materials	Bronze or stainless steel
Seat Material	Vespel® SP-21
Seals & Diaphragm Material	Neoprene
Adjustment Spring Material	Zinc chromate over black oxide high carbon steel
Valve Spring Material	Stainless steel
Other Components	Same as body material, stainless steel & PTFE
Port Sizes	¼″, ½″ NPT female; ¼″, ‰″ Aminco, AND10050′4 or AND10050–8
Pressure Ratings	Maximum inlet pressure: • Bronze: 7,000 psig (483 BAR) • Stainless steel: 10,000 psig (690 BAR) Maximum outlet pressure: 6,000 psig (414 BAR)
Temperature Range	-65° F to +160° F (-54° C to +71° C)
Flow Capacity	Cv = 0.44 Orifice diameter = 0.155"
Weight	11 lbs

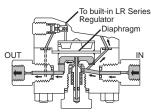
Note: Proper filtration is recommended to prevent damage to sealing surfaces. Pressure rises only .2 psi per 100 psi inlet pressure decay.

## **How it Works**



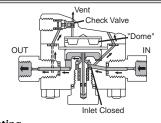
Closed

Balanced poppet is spring-loaded against the seat. When full upstream pressure is applied, a slightly unbalanced force is developed which enhances sealing.



#### Regulating

As the downstream process demands flow, the downstream pressure acting on the bottom of the diaphragm decays, allowing the adjusting spring force to push the poppet down. This in turn unseats the poppet, allowing flow to begin and pressure under the diaphragm to increase until balance is achieved between dome pressure and downstream pressure. This condition continues until process demand ceases. At this point, increasing pressure overcomes dome pressure force, moving diaphragm up, allowing poppet to close.



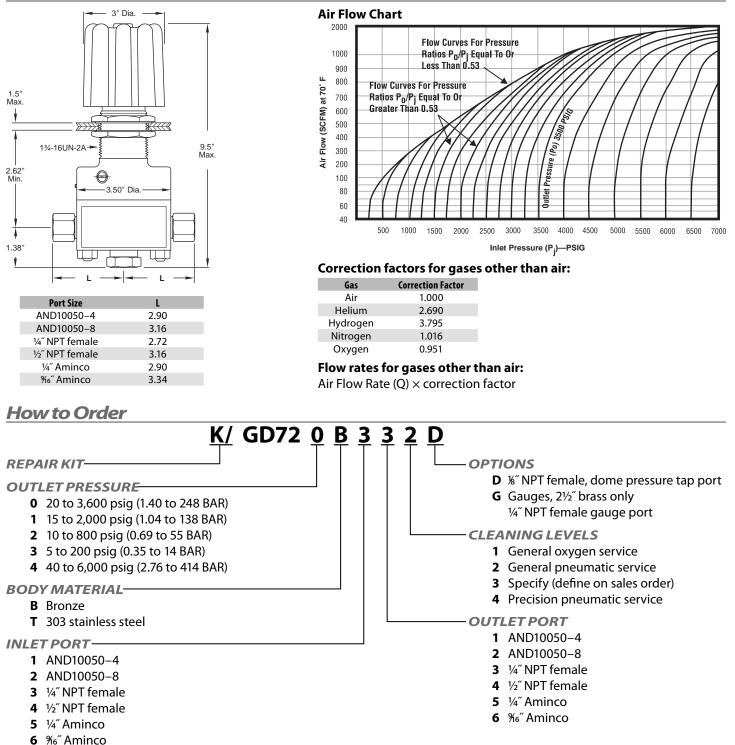
#### Venting

If the downstream pressure should increase beyond regulation set point, or handle is backed off to decrease regulated pressure level, downstream and dome pressure will vent through check valve and through the built-in LR Series regulator.

**Circle Seal Controls** 2301 Wardlow Circle • Corona, CA 92880 Phone (951) 270-6200 • Fax (951) 270-6201 www.circlesealcontrols.com

## **GD720** Series

## **Dimensions & Flow Curve**



Please consult your Circle Seal Controls distributor, representative, or the factory for information on special connections, operating pressures and temperature ranges.

## For Your Safety

It is solely the responsibility of the system designer and user to select products suitable for their specific application requirements and to ensure proper installation, operation, and maintenance of these products. Material compatibility, product ratings and application details should be considered in the selection. Improper selection or use of products described herein can cause personal injury or property damage.

Vespel® is a registered trademark of E.I. du Pont de Nemours and Company. Viton® is a registered trademark of DuPont Dow Elastomers.